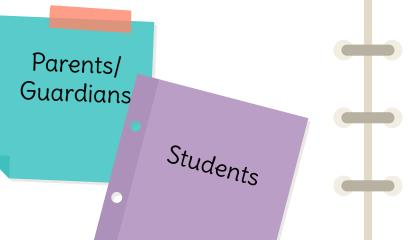


Today's Agenda





Welcome and Introductions



CMS 101



Reunite and Walk Student's Schedule

Ms. Scaife Proud Principal of CMS Kim_Scaife@hcpss.org





"Make good choices!"

Ritchie Assistant Principal Kristy_Ritchie@hcpss.org



Ms. Prince

6th Grade Counselor Julie_Prince@hcpss.org



Health Room

Megan Seaman Megan_Seaman@hcpss.org



Nurse: Megan Seaman

Health Assistant: Adrian McNeil


Health Room Phone: 410-313-5610


When to stay home:

- Fever of 100.0 or above
- Vomiting or Diarrhea
- Difficulty Breathing

Medications:

- All medications including over the counter and supplements must have a medication administration form signed by a physician.
- Parents must bring medications to the health room





We are focused on...

O1


Belonging

Relationships

Focus on the whole student

O4 Academic Excellence

At CMS, We ORBIT to success!



At CMS, we ORBIT to Success!



We Are...
Organized
Respectful
Brave
Inclusive
Trustworthy

How will we communicate with families?

01

CMS Orbiter

02

Instagram cms_comets

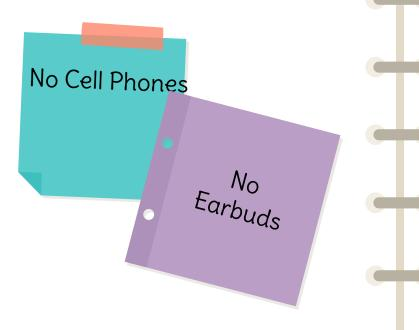
03

Website cms.hcpss.org

Bell Schedule

6TH GRADE TIME **PERIOD** 7:40-7:47 Student Arrival / Breakfast 7:47 Warning Bell 7:50-7:54 HR (attendance & announcements) 7:54 - 8:44Period 1 8:47-9:37 Period 2 9:40 -10:30 Period 3 10:33 LUNCH -11:03 11:06 -11:56 Period 4 11:59 -Period 5 12:49 12:52 - 1:42 Period 6 1:45 - 2:35 Period 7

Policy 8080





Students will not use personal technology devices during non-instructional time, to include but not limited to transition between classes, lunch, recess, or in bathrooms.

CMS Progressive Discipline



Warning, Student Conversation

Parent/Guardian
Contact, Student
Conversation

Incident Referral,
Teacher Assigned
Consequence,
Parent/Guardian

Adnificative Referral

Things to know before the first day of school.

04

First Period Class

O2


Bus Number

Arrive at bus stop 5 to 10 mins early

No lockers the first week of school

Chromebooks will be given out during the first week of school

What do students need to bring the first day of school?



Backpack



01

Notebook

A positive attitude

Meals

Breakfast

Can be purchased for \$2.00

Lunch

Can be purchased for \$3.30

Free & Reduced

https://www.hcpss.org/food-services/farms/

linqconnect.com

You must register for an account if purchasing lunch at school

Farms



Confidential Info



Benefits

Free & Reduced Meals
Free registration for
SAT/ACT
Reduced Tuition for
summer programs,
innovative pathways, and
Jumpstart





Must apply every year

https://www.hcpss.org/food-services/farms/

Internet

Discounted Internet through Comcast





What to do if my child is absent?

- Email: CMSabsence@hcpss.org or
- A signed parent note or doctor note is required when the student returns.
- Your child should <u>first</u> look at Canvas to see what work they've missed before contacting teachers

What if I need to drop something off to my child?

- Drop off on left side of lobby
- Place item in bin labeled by grade
- Sign the sheet with student's name
- Students will be called up once a day to pick up their items at approximately 10:30

Backpacks and Lockers

- Lockers are by request only
- Google form will be sent out through Canvas to students to sign up
- Students can carry their backpacks to and from class and will take them to lunch and recess

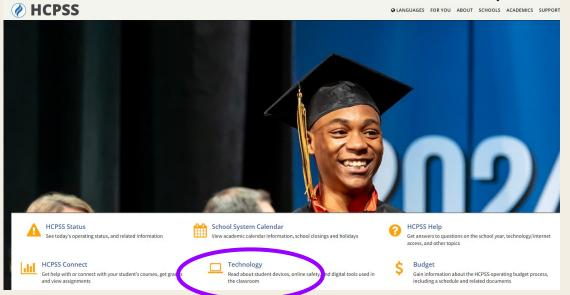
Chromebooks

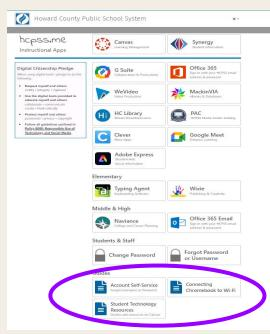
- New to CMS students will receive Chromebooks and chargers by Friday of the first week of classes.
- Responsible use expectations and Chromebook care will be covered in media center orientation.
- Please review the information in the family letter with your child. Students should return the bottom portion of the letter to their ELA teacher during the first week of school.

Chromebooks

County information on responsible student use, technology guidelines, and Chromebook safety and repair costs can be

found on the HCPSS website and hcpss.me.





HCPSS Technology page

- Learn More About Devices:
 Chromebook care, responsibilities, repair costs
- Lightspeed: Information about the Lightspeed Parent Portal
- Learn More About Providing Consent for Google Services:
 - If you want your child to be able to use Google Earth, Google Translate, and YouTube outside of what teachers use in class through Canvas. (Elementary school options that you may have chosen have been reset.)
 - You must select it in your HCPSS Connect family portal.

HCPSS provides online easy-to-understand device responsibilities and repair costs, as well as information on caring for Chromebooks, issue support and more.

LEARN MORE ABOUT DEVICES €

ONLINE SAFETY & EXPECTATIONS

Online Safety

HCPSS continues to invest in information security efforts, upgrade of equipment and ensure that our network is secure, and it is critical that our user groups – which include students, staff and parents/guardians – do their part to maintain a safe virtual learning environment.

Google Meet Expectations

To ensure a positive and productive learning environment during Google Meet online sessions, it is important that students and parents adhere to certain guidelines.

Lightspeed

Parents/guardians may elect to receive of this peed weekly emails summarizing their student's HG of Chromebook internet usage. There also is arroption for the Lightspeed Parent Portal, which provides near real-time information on a student's HCPSS Chromebook internet activity, and offers the ability to pause web browsing and block social media sites when not on the HCPSS network.

Virtual Responsibilities

A successful virtual instruction program requires collaboration and shared responsibilities among students, educators and families to ensure that every student is supported and has the best chance to learn and thrive.

DIGITAL TOOLS

HCPSS uses a number of digital tools to deliver educational programs and services, enhance educational experiences, and educate students about safe and effective online practices. A digital tool is any interactive website, application or software that requires an account with a username and password.

Essential Digital Tools

Essential Digital Tools are digital tools that HCPSS considers necessary to deliver educational programs and operational services that support the goals of the system. These Essential Digital Tools align with HCPSS curriculum standards and are 508 COMAR compliant.

Any digital tool or web application that is embedded in curriculum resources/materials and/or is endorsed/promoted by central office curriculum staff is considered an Essential Digital Tool.

LEARN MORE ABOUT, AND VIEW THE DIGITAL TOOLS MENU →

Supplemental Digital Tools

Supplementary Digital Tools are digital tools that HCPSS authorizes to be used as supplementary (non-essential) enrichments to students' educational experience

Digital Resources

Online educational resources that do not require an account to use, or are only for teachers' use.

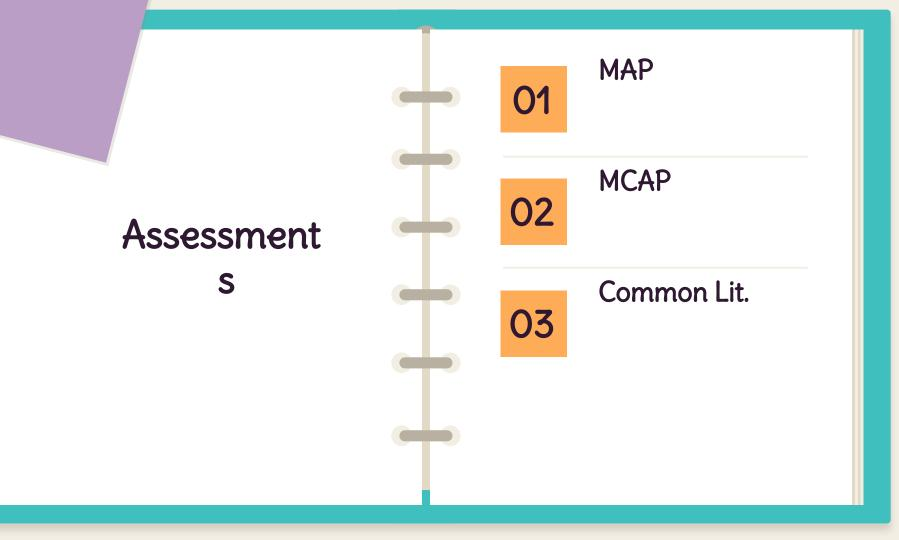
Google Additional Services

Parents/guardians of students in grades 4-12 can provide consent fo Google's menu of additional services (Google Translate, YouTube, et on HCPSS-issued Chromebooks by logging in to HCPSS Connect Synergy.

LEARN MORE ABOUT PROVIDING CONSENT FOR GOOGLE SERVICES •

Additional Technology Info

- The Lightspeed Parent Portal provides near real-time information on a student's HCPSS Chromebook internet activity and offers the ability to pause web browsing when not on the HCPSS network.
- Also new this year, HCPSS has blocked access to social media sites at all schools and most gaming sites at middle and high schools.
- CMS Media Specialist: catherine_mairs@hcpss.org



6th Grade Mashup

- Community building opportunity for ALL 6th grade students
- Purpose is to build bridges between students who are coming from different elementary schools
- Oct. 2nd (all day)
- Parent volunteers needed

Back To School Night

Thursday,
September 5
6:00-7:30 pm
@ CMS

Welcome Back Picnic

Tonight 6:00-8:00 pm @ CMS

Food Trucks

DJ

Fun, Fun, Fun!

PTA What do we do?

- We have a budget for each teacher to defray supply costs
- Staff Appreciation & Hospitality
- Organize the book fair
- Coordinate Movie Night
- Organize restaurant nights
- Support School and community events by providing funds and volunteers
- Email a bi-weekly newsletter

How can you be involved in PTA?

Hospitality co-chair: organize 3 breakfast/lunch events for staff

Spirit wear chair: liaise with vendor and advertises sales

WinterFest Chairs: help set up games, organize DJ, food, tickets

Bingo Night Chair: help set up bingo, organize food, tickets

Membership chair: oversee membership website, advertise membership

Reflections chairs: coordinate with committee and run the reflections program at CMS

Year-end picnic Chair: help organize the event: set up games, DJ, approach and finalize food trucks etc.

Vice President: liaise with various committee chairs, chair a committee, work with president

PTA Events Important Dates

*Subject to change

September FIRST PTA Meeting: Wednesday, Sept.11

Restaurant Night: TBA

October PTA Meeting: Wednesday, Oct. 9

Movie Night: TBA

November PTA Meeting: Wednesday, Nov.13

December PTA Meeting: Wednesday, Dec.11

Bingo night: TBA

January PTA Meeting: Wednesday, Jan.8

February Winter Fest: Friday, Feb. 21

Book fair: TBA

PTA Meeting: Wednesday, Feb.12

March Restaurant Night: TBA

PTA Meeting: Wednesday, Mar.12

Movie Night: TBA0

April PTA Meeting: Wednesday, Apr. 9

May PTA Meeting: Wednesday, May 14

End of the Year Picnic: TBA

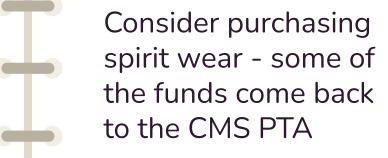
June LAST PTA Meeting: Wednesday, June 4

How can you become a PTA member?

- MemberHub-ClarksvilleMS PTSA
- Single Membership Cost-\$10.00
- Family membership-\$20.00
- Request donation at Bronze, Silver, & Gold



CMS Spirit Wear





Scan to order!



PTA Contact Information

PTA President:

Sreedevi Sampath

Email:

clarksvilleptapres@gmail.com

<u>Treasurer</u>: Ankit Joshi

Email:

cmsptatreasurer@gmail.com

Recording Secretary: Christine

Tupino

Email:

cmsptasecretary1@gmail.com

Questions?

Reunite with your child



- Meet your child is in their 1st period class
- Maps are posted in the hallways
- You are welcome to walk through building and find classes
- Scheduling questions-Use QR code on left